CAT#:	Job:	Туре:			
		Features Built for superior LED performance packed with features			
		Stylish vertically finned die-cast heat sink			
	7.5.7	<ul> <li>Designed for optimal thermal transfer and easy installation</li> </ul>			
		<ul> <li>Made from low-copper marine-grade cast aluminum</li> </ul>			
PPPPP		<ul> <li>Optical assembly designed to exceed IP66 design standards allowing for light hose-down cleaning</li> </ul>			
P P P P P P	1	<ul> <li>Thermal frame technology provides state-of-the-art passive cooling in the most demanding environments</li> </ul>			
	Y	• 73 CRI standard			
		Wet Location Listed			

- Operating Temp: -40°C to 40°C
- 0-10v standard dimming

## Certifications/Listings



#### **Ordering Information** CLED 7 UNV S MP **OPTIONS** SERIES OUTPUT DRIVE CURRENT MOUNTING CCT COLOR CLED LED surface 33 Watts IW 7 700 mA WH White DL S Surface Mount<sup>1</sup> 5 5100K Drop Lens mount fixture 11 66 Watts 4000K DB Dark Bronze OCC<sup>5</sup> Programmable motion control, 4 3 3500K CC Custom<sup>4</sup> factory default is 10% light output HL 120 Watts VOLTAGE 150 Watts XL UNV 120-277 MOUNTING PLATE

HV 347-480

MP Mounting Plate

### ACCESSORIES - Order Separately

Catalog Number	Description		
93062310	CLED decorative beauty plate		
CLRT1	Surface mounted retrofit for Whiteway Vision, Riviera II, Thunderbird, 21" $housing^{\rm 3}$		
CLRT2	Surface mounted retrofit for LSI Masters/Dakota, 23" housing <sup>3</sup>		
CLRT3	Surface mounted retrofit for Jet Philips Houstonian SHO/RHO, 22" housing3		
CLEDSJK	Stem and Junction Box		
CLED18CP	Retrofit kit for Whiteway Civic, LSI Richmond		
CLEDENCP	Cover plate for LSI Encore <sup>2</sup>		
SCP-REMOTE	Remote control for OCC option; order at least one per project to program and control		
CLEDSMK	Surface Mount Kit for surface conduit		

Notes:

- 1 3/4" Conduit hub for pendant mount
- <sup>2</sup> 13" x 13"
- <sup>3</sup> Measure outside dimension of existing housing 4 Contact factory for lead time
- 5 Requires Hubbell SCP-Remote to program sensor
  - Ordering Example
- Recessed Single Skin/Open Top Canopy
- 1. CLED-HL-7-UNV-S-5-WH



- Surface Mount Retrofit 1. CLED-HL-7-UNV-S-5-WH
- 2. CLRT1

WHITEWAY LIGHTING, A Division of Hubbell Lighting Inc 1085 Johnson Drive, Buffalo Grove, IL 60089 800-544-4848 | www.whiteway-ltg.com

Recessed Double Skin/Enclosed Soffit 1. CLED-HL-7-UNV-S-5-WH

2. CLEDMP



# Specifications

#### **Construction:**

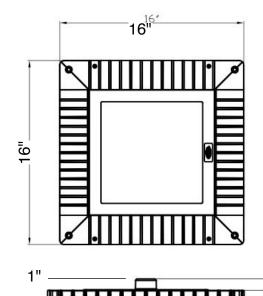
- Die cast aluminum heat sink
- Shipping weight 19lbs

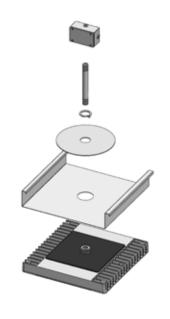
#### **Electrical:**

- Universal input voltage 120-277 VAC, 50/60 Hz
- Automatic thermal self-protection
- · LED drivers have output power over-voltage, over-current protection and short circuit protection with auto recovery
- · LED electrical assembly, including PR devices, consumes no power in the 'off' state
- Surge protection standard
- · Expected life: 65,000 hours

#### Warranty:

- 5 year
- Listings:
- ۰UL
- DesignLights Consortium qualified
- cUL





Performance Summary										
Distribution	Engine	Delivered Lumens	No. of LEDs	ССТ	Wattage	Lumens per watt	Replaces			
Type V	LW-700	4,397	120	5100K	32	136	100-175W			
	LL-700	9,938	312	5100K	66	150	175-250W			
	HL-700	16,233	312	5100K	120	123	320-400W			
	XL-700	19,596	336	5100K	150	130	750-1000W			

All performance data has been acquired by physical test reports conducted to LM-79-08 standards in a controlled testing laboratory.

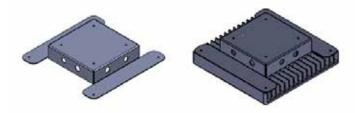


WHITEWAY LIGHTING, A Division of Hubbell Lighting Inc 1085 Johnson Drive, Buffalo Grove, IL 60089 800-544-4848 | www.whiteway-Itg.com



# Accessories

CLEDSMK used for surface mounting and wired with surface mounted conduit and/or in series wiring.




# **CLRT KITS**



\*CLRT Kits designed to retrofit 21"-23" surface mount boxes. Consult CLRT spec sheet for full information.

## CLEDSJK



\*CLEDSJK consists of Hubbell Raco 5330-0 Bell Box and 6" conduit stem.

